## Supplementary File

Figure 1: Forest plot of the odds of return to continence at 3 months with studies separated by continence definition

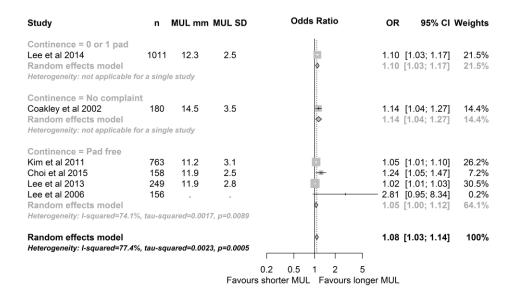


Figure 2: Forest plot of the odds of return to continence at 12 months with studies separated by continence definition

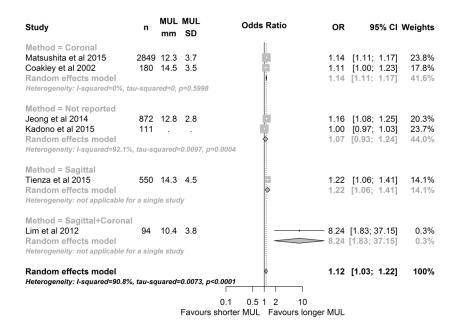
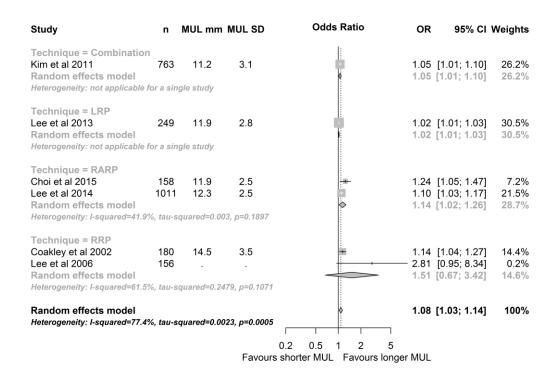
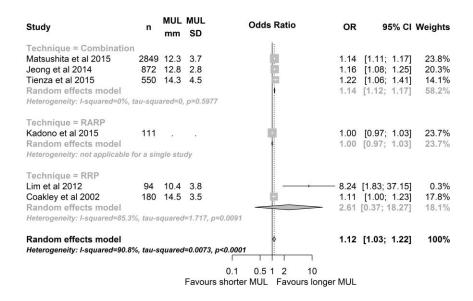


Figure 3: Forest plot of the odds of return to continence at 3 months with studies separated by surgical technique



Combination: Studies reporting two or more surgical technique, LRP: laparoscopic radical prostatectomy, RARP: robot assisted radical prostatectomy, RRP: radical retropubic radical prostatectomy

Figure 4: Forest plot of the odds of return to continence at 12 months with studies separated by surgical technique



Combination: Studies reporting two or more surgical technique, RARP: robot assisted radical prostatectomy, RRP: radical retropubic radical prostatectomy

Figure 5: Forest plot of the odds of return to continence at 3 months with studies separated by MRI MUL method of assessment

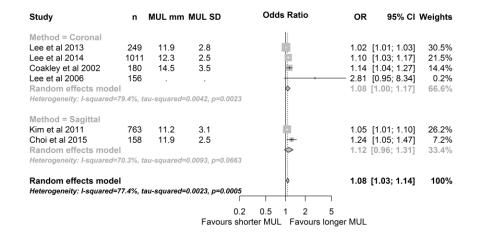



Figure 6: Forest plot of the odds of return to continence at 12 months with studies separated by MRI MUL method of assessment



Sagittal + Coronal: Sagittal view cross-referenced with the coronal view